NEWPORT BRASS.

METRO

Also 3-609

Features

- Solid brass construction
- Temperature-adjust handle for thermostatic valve
- · Lever handle assembly for control valve
- Intended for use with Newport Brass rough valve(s) as specified (Required Accessory)

Codes / Standards Compliance

Meets or exceeds the following at date of manufacture:

- ASME A112.18.1/CSA B125.1
- IAMPO/cUPC
- IPC

Model

• All applicable US Federal and State material regulations

Colors / Finishes • 10B: Oil Rubbed Bronze

- 15: Polished Nickel
- 15S: Satin Nickel PVD
- 26: Polished Chrome
- Other: Refer to the Newport Brass catalog for additional color/finish options.

Spec

ci	fied Model					
	Description	Colors Finishes				
S	Thermostatic Shower System Trim	□ 10B □ 15 □ 15S □ 26 □ Other				

Fload	Description				
3-2544T	5 Thermostatic Shower System Trim	□ 10B □ 15 □ 15S □ 26 □ Other			
3-609	Shower System Control Valve Trim (Escutcheon/Handle)	□ 10B □ 15 □ 15S □ 26 □ Other			

Required Accessory

System Element	Shower Temp. Control	Flow Control Valve Option A		Flow Control Valve Option B***	
Description	Thermostatic	3-Outlet Diverter w/OFF		Single Outlet ON/OFF	
Inlet/Outlet Size	3/4″	1/2" (no share function)	1/2" (w/share function)	1/2″	3/4″
Part Number	1-540	1-701*	1-702**	1-606U	1-607U
Image					

Flow Control Option A: Select ONE (1-701 or 1-702) per system.

* 1-701 is a diverter valve with NO share function capability between outlets.

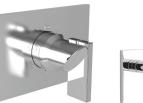
** 1-702 is a diverter valve with share function capability between primary outlet and each of the other two outlets.

Flow Control Option B: Select ONE (1-606U or 1-607U) per each outlet fixture (ie showerhead, handshower, overhead soaker).

Product Specification Add "Color / Finish" suffix to Model number, below.

The Thermostatic Shower System Trim shall be made of solid brass construction. Thermostatic Shower System Trim shall include a faceplate and temperature-adjust handle. Shower System Control Valve Trim(s) (Escutcheon/Handle) shall be ADA compliant when used with specified Shower System Control Valve(s). Thermostatic Shower System Trim shall be Newport Brass Model 3-2544TS/_ and Thermostatic Shower System Valve shall be Newport Brass Model 1-540. Shower System Control Valve Trim (Handle/Escutcheon) shall be 3-609/_ and Shower System Control Valve(s) shall be 1-70____ (1 required) or 1-60____(one required per outlet fixture).





Thermostatic Shower System Trim

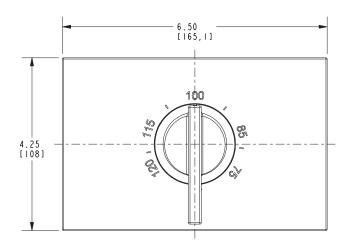


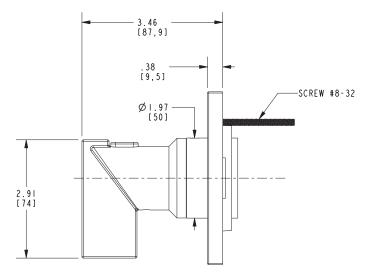
3-2544TS

3-2544TS 3-609

3-2544TS

Product Dimensions are provided for reference only. For specific product installation guidelines, please reference the Installation Instructions of the product being installed.





NOTE: Product Dimensions for the Shower System Control Valve Handle Trim (Handle/Escutcheon can be found within the Spec Sheet for that specific part number.

Metro Thermostatic Shower System Trim **3-2544TS**



Page 2 of 2 Spec_3-2544TS_b_02.07 EN-4946 t: 949.417.5207 | www.newportbrass.com ©2020 Brasstech, Inc.